SOURCES AND CONCENTRATIONS OF CUPRIC FUNGICIDES FOR THE CONTROL OF CITRUS BLACK SPOT1

[RC1] Comentário: Título no máximo 15 palavras.

3 4

1

2

DANILO FRANCO¹*, ANTONIO DE GOES¹, FERNANDA DIAS PEREIRA¹

ABSTRACT – Citrus black spot (CBS) is a severe disease for citriculture in the São Paulo

6

5

7

8 9

State, Brazil. Part of its management is focused on chemical control using cupric fungicides 10 and strobilurins. The objective of the present work was to evaluate the efficacy of three 11 sources and three concentrations of cupric fungicides (copper hydroxide, copper oxychloride

and cuprous oxide). Orange fruits of the Pera cultivar were bagged in the plants and the 12 treatment with cupric fungicide was applied. The fruits were inoculated (by spray) with 13

Phyllosticta citricarpa (1×10⁴ conidia mL⁻¹) after 0, 7, 14, 21, and 28 days, and bagged again. 14 The evaluation of incidence and severity was did at the harvest time of fruits. A second 15

16 experiment was conducted under natural infection with the same treatments, consisting of

application of fungicides at the stages F1 (petal fall) and F2 (fruits with diameter of 1 cm), 17 using mechanized sprayer with mean flow of 7.35 L solution plant⁻¹. Subsequently, all

18 treatments received four applications of azoxystrobin (30 g ha⁻¹), plus mineral oil at 0.25%. 19

20 Four monthly evaluations were done to determine the CBS incidence and severity. The initial

applications with cupric fungicides are essential for the control of CBS; the fungicide copper 21

22 hydroxide showed the best control of CBS with the lowest rate of metallic copper (43.7 g of Cu⁺⁺ 100 L⁻¹) in both experiments, regardless of the conduction conditions. 23

24 25

> 26 27

32

33

34

FONTES E CONCENTRAÇÕES DE FUNGICIDAS CÚPRICOS NO CONTROLE DA 28 MANCHA PRETA DOS CITROS 29 30 31

RESUMO – A mancha preta dos citros é uma doença severa para a citricultura do Estado de São Paulo. Parte do seu manejo é focado no controle químico usando fungicidas cúpricos e estrobilurinas. Este trabalho teve o objetivo de avaliar a eficácia de três fontes e três

Keywords: Citrus sinensis. Phyllosticta citricarpa. Metallic copper.

IRC21 Comentário: Os nomes dos autores devem estar completos, sem abreviaturas, separados por vírgulas e identificar com asterisco (*) o autor correspondente.

[RC3] Comentário: Abstract no máximo 250 palavras.

[RC4] Comentário: A primeira letra maiúscula. Devem ter, no mínimo, três e, no máximo, cinco palavras, não constantes no Título/Title e separadas por ponto.

[RC5] Comentário: Título no máximo 15 palavras.

concentrações de fungicidas cúpricos (hidróxido de cobre, oxicloreto de cobre e óxido cuproso). Frutos de laranjeira 'Pera' foram ensacados nas plantas seguido de tratamento com 36 fungicida cúprico. Posteriormente, após zero; sete; 14; 21 e 28 dias tais frutos foram inoculados com Phyllosticta citricarpa (1x104 conídios mL-1), por pulverização, seguido de novo ensacamento. A avaliação da incidência e severidade da doença ocorreu na colheita dos 40 frutos. Um segundo experimento, sob infecção natural, foi constituído pelos mesmos tratamentos, sendo os fungicidas aplicados nos estádios F1 (queda de pétalas) e F2 (frutos com 1cm de diâmetro) mediante pulverização tratorizada e vazão média 7,35 L calda planta-1. Subsequentemente, e de forma semelhante para todos os tratamentos, foram realizadas quatro aplicações de azoxistrobina (30 g de i.a./ha) acrescida de óleo mineral a 0,25%. Foram 45 realizadas quatro avaliações mensais para determinação da incidência e severidade dos sintomas. Concluiu-se que: as pulverizações iniciais com fungicidas cúpricos são 46 fundamentais para o controle da mancha preta dos citros; independente das condições de condução, para ambos os ensaios o fungicida hidróxido de cobre propiciou a melhor resposta de controle da mancha preta dos citros com a menor dosagem de cobre metálico (43,7 g de 50 Cu++100L-1).

51 52

53

35

37

38 39

41

42 43

44

47

48

49

Palavras-chave: Citrus sinensis. Phyllosticta citricarpa. Cobre metálico.

54 *Corresponding author

- Department of Phytossanity, Universidade Estadual Paulista, Jaboticabal, SP, Brazil; 55
- franco.danilo@gmail.com ORCID: 0000-0003-3331-974X, adggoes@yahoo.com.br -56
- ORCID: 0000-0002-7749-3523, fe.eng.agronomica@gmail.com ORCID: 0000-0002-6280-57
- 1562. 58

59 60

INTRODUCTION

61 62

63

64

65

66

67

68

Citrus black spot (CBS) is caused by the fungus Phyllosticta citricarpa McAlp. (teleomorph: Guignardia citricarpa Kiely) (BALDASSARI; WICKERT; GOES, 2008), and is associated with citrus plants in several countries in Africa, Asia, Oceania (KOTZÉ, 2000; EPPO, 2017), South America and North America, and in Caribe (TIMMER et al., 2000; SCHUBERT et al., 2010; HIDALGO and PÉREZ, 2010). All citrus varieties of economic importance are susceptible to this fungus, with losses that can reach 40% of the production (SILVA JÚNIOR et al., 2016).

[RC6] Comentário: Resumo no máximo 250 palavras

[RC7] Comentário: A primeira letra maiúscula. Devem ter, no mínimo, três e, no máximo, cinco palavras, não constantes no Título/Title e separadas por ponto.

[RC8] Comentário: O NOME DA INSTITUIÇÃO TEM QUE FICAR EM PORTUGUÊS As demais informações devem estar no idioma inglês.

Para cada autor, afiliação completa seguindo essa ordem: Unidade/Setor, Instituição (não utilizar siglas, apenas o nome por extenso), Cidade, Estado (Somente a sigla do Estado), país, email e ORCID (SOMENTE OS NIÍMEROS)

** Se os autores tiverem a mesma afiliação acrescentar apenas o e-mail e

[RC9] Comentário: Parágrafos:

Espe <u>c</u> ial:		Por:	
Primeira linha	•	1 cm	* ·

[RC10] Comentário: Veja as normas de citações em:

https://periodicos.ufersa.edu.br/index.p hp/caatinga/preparodosmanuscritos.

Com 1(um) autor, usar Torres (2008) ou (TORRES, 2008); com 2 (dois) autores, usar Torres e Marcos Filho (2002) ou (TORRES; MARCOS FILHO, 2002); com 3 (três) autores, usar França, Del Grossi e Marques (2009) ou (FRANÇA; DEL GROSSI; MARQUES, 2009); com mais de três autores, usar Torres et al. (2002) ou (TORRES et al., 2002).

The control of CBS is done usually by using fungicides; in Brazil, it is controlled mainly with use of cupric and strobilurin fungicides (MOTTA, 2009; VINHAS, 2011; SILVA JÚNIOR et al., 2016). Cupric fungicides are commonly applied after petal fall, corresponding to the stages F1 and F2, until the fruits reach diameter of 1 cm (STOLLER, 2010;), followed by two to five applications of strobilurin fungicides (SCALLOPPI et al., 2012), covering the more susceptible period for fruits (AGUIAR et al., 2012), from petal fall until the end of the summer, when rainfall periods of more than 8 hours still occur. Ikeda (2011) reported satisfactory responses of control of CBS to the use of five or six applications of cupric fungicides combined or alternated with strobilurins.

Cupric fungicides are approved, for citrus plants, only for the control of citrus scab and melanosis, except copper hydroxide (Kocide WDG Bioactive, Mitsui & Co. Brasil, S.A.) (MAPA, 2017); however, they are used isolate or in combination with strobilurins for the control of *P. citricarpa* (VINHAS, 2011). These fungicides are applied with four-week intervals, beginning after ³/₄ of petals felled, and subsequently with 28-day intervals, combined with application of strobilurins at 35-day to 42-day intervals (MOTTA, 2009). The recommended rates of cupric fungicides are 0.75 to 1.25 g L⁻¹ for copper hydroxide, 2.5 g L⁻¹ for copper oxychloride, and 1.0 g L⁻¹ for cuprous oxide (MAPA, 2017). However, the rates used at the stages F1 and F2, and in subsequent applications in combination with strobilurins for the control of CBS under field conditions vary, and are usually based on the fungicide metallic copper contents. These recommendations are from studies with copper oxychloride; no studies comparing sources and concentrations of cupric fungicides are found.

In this context, the objective of the present work was to evaluate the efficacy of three sources and three concentrations of cupric fungicides under artificial conditions of inoculation with *P. citricarpa*, and under natural conditions, to determine the equivalence between the different compounds in relation to metallic copper concentration in the solution.

MATERIAL AND METHODS

Experiment I – Protector effect for different sources and rates of cupric fungicides against *Phyllosticta citricapa* infection in orange fruits of the Pera cultivar

The experiment was conducted in 2012 in an orchard with orange plants of the Pera cultivar (plant spacing of 5.5×2 m), at a private property in Olímpia, state of São Paulo (SP), Brazil (20°41'57.23"S and 48°59'35.33"W).

The isolated pathogen was from Conchal, SP, Brazil. It was multiplied in Petri dishes containing BDA medium and maintained in BOD at temperature of 25°C.

The fungicides evaluated were copper hydroxide (Kocide WDG Bioactive[®] 462 g of copper hydroxide, Mitsui & Co. Brasil, S.A.), copper oxychloride (Recop[®] 840 g of copper oxychloride, Atanor do Brasil), and cuprous oxide (Redshield 750[®] 750 g of cuprous oxide, Agrovant Comércio de Produtos Agrícolas Ltda). The treatments and rates used are shown in Table 1.

Approximately 5,000 fruits at stage F2 (STOLLER, 2010) of 100 plants were bagged on 02/23/2015 to avoid infections by *P. citricarpa* naturally presents in the area. When the plants were at stage F4, they were treated with cupric fungicide on 05/13/2016. Subsequently, the fruits were inoculated with *P. citricarpa* (1x10⁴ conidia mL⁻¹) in intervals of 0, 7, 14, 21, and 28 days. The inoculum was prepared and the inoculation was done according to the methodology described by Almeida et al. (2008). After inoculation, the fruits were bagged again, using double layer bags (crystal paper), according to the methodology adopted by Motta (2009). The fruits were kept in the bag until the harvest (10/31/2016).

Table 1. Description of the cupric fungicide treatments for the control of citrus black spot in orange plants of the Pera cultivar, and their active ingredient concentrations, formulated product rates, and metallic copper equivalent rates.

	Concentration _	Rate per 100 liters of solution			
Treatments	Concentration =	Formulated	Metallic		
	g kg ⁻¹	Product	Copper		
Copper hydroxide (538 g kg ⁻¹)	538	125.0	43.7		
Copper hydroxide (538 g kg ⁻¹)	538	100.0	35.0		
Copper hydroxide (538 g kg ⁻¹)	538	75.0	26.2		
Copper oxychloride (840 g kg ⁻¹)	840	200.0	100.8		
Copper oxychloride (840 g kg ⁻¹)	840	180.0	90.7		
Copper oxychloride (840 g kg ⁻¹)	840	135.0	68.0		
Cuprous oxide (860 g kg ⁻¹)	860	120.0	90.0		

[RC11] Comentário: Não é aceito tabela e/ou figura com ORIENTAÇÃO na forma "paisagem", ou que apresentem mais de 17 cm de largura

Cuprous oxide (860 g kg ⁻¹)	860	75.0	56.3
Cuprous oxide (860 g kg ⁻¹)	860	56.3	42.2
Control			

Copper hydroxide = Kocide WDG Bioactive[®], Mitsui & Co. Brasil, S.A.; Copper oxychloride = Recop[®], Atanor do Brasil; and Cuprous oxide = Redshield 750[®], Agrovant Comércio de Produtos Agrícolas Ltda.

The fungicides were applied according to an adaption of the method of Motta (2009); fruits with diameter of 40 to 50 mm were individually sprayed with fungicide, plus mineral oil at 0.20% (v v⁻¹).

A completely randomized experimental design was used, with a $3\times3\times5$ factorial arrangement consisted of three fungicides, three rates, and 5 inoculation times, with four replications. The plots consisted of 20 fruits. The control treatment consisted of fruits without application of cupric fungicide and with artificial inoculation with *P. citricarpa*.

The evaluations consisted of determination of the incidence (%) of symptomatic fruits for citrus black spot (CBS), and the disease severity. The CBS severity was estimated using a scale of grades, according to visual symptoms in percentage of lesion area—0 = fruits without visual symptoms, 1 = up to 0.8%, 2 = 0.8% to 1.6%, 3 = 1.6% to 3.1%, 4 = 3.1% to 6.2%, 5 = 6.2% to 12.5%, 6 = more than 6.2% (SPÓSITO et al., 2004).

The grades attributed to fruits were used to determine the disease index (DI), according to Wheeler (1969):

$$DI = \frac{1}{N} \sum_{i=0}^{m} i. n_i$$

were N is the number of total fruits evaluated, i is the grade of the fruit, ni is the number of fruits with grade I, and m is the maximum grade.

The grades attributed, disease index, and the other parameters were subjected to analysis of variance, and the means were compared by the Scott-Knott test at 5% probability of error.

Experiment II - Evaluation of rates of cupric fungicides for the control of citrus black spot

The experiment was conducted in 2007, under natural conditions of infection by P. citricarpa, in an orchard with orange plants of the Pera cultivar (]plant spacing of 7×3.5 m), at a private property of commercial production in Olímpia, SP, Brazil ($20^{\circ}47'59.17''S$, $49^{\circ}2'34.94''W$).

The treatments evaluated in this experiment, representing the cupric fungicide variations, were the same used in Experiment I (Table 1).

The fungicides were applied using a mechanized sprayer (FM Copling) with 54 nozzles MagnoJet-DDC4, diffusers 25 with 758.42 kPa at 540 RPM, power takeoff with 1900 RPM, and tractor speed of 3.4 km h⁻¹. The mean flowrate was 7.35 L plant⁻¹, equivalent to 134 mL m⁻³ on the plants' canopies. The cupric fungicides were sprayed when the plants were at the stages F1 and F2 (STOLLER, 2010), on 12/02/2015 and 12/23/2015. The spraying of fungicides were resumed on 01/13/2016 with foliar applications of 500 g of azoxystrobin (Vantigo[®], Syngenta Proteção de Cultivos Ltda, São Paulo) at concentration of 16 g per 100 L of water plus mineral oil (Agefix[®], Packblend Indústria e Comércio de Lubrificantes Ltda) at 0.25% (v v⁻¹) until 05/19/2016, totaling four applications with 42-day intervals.

A randomized block experimental design was used, consisting of 10 treatments and four replications. The plots consisted of three rows of 11 plants, totaling 33 plants or 808.5 m².

The evaluations were carried out on 08/10/2016, 09/08/2016, 10/06/2016, and 11/14/2016 to determine the CBS incidence and severity in 100 random fruits collected from the five central plants of each plot. The CBS severity was estimated using a scale of grades (SPÓSITO et al., 2004), and the data were used to determine the disease index (DI), according to the same equation used in Experiment I.

The DI data were used to determine the area under the disease progress curve (AUDPC) by the trapezoidal method (DI1 + DI2)/2*(Day2 - Day1). The fruits were harvested on 11/30/2016, when the fruit yield per plant (kg) was determined. The data were subjected to analysis of variance and the means were compared by the Scott-Knott test at 5% probability of error. The data were also subjected to regression analysis to determine the rates of each fungicide based on linear and quadratic responses of the AUDPC.

RESULTS AND DISCUSSION

Experiment I

All treatments with the highest rates of cupric fungicides presented on average lower incidence and severity of citrus black spot (CBS) (Table 2). The results showed direct and significant responses between fungicide rates and CBS incidence and severity, except for the treatment with copper oxychloride at 90.7 g 100 L⁻¹. However, high rates on equivalent metallic copper do not necessarily mean high concentrations of fungicide (SILVA JÚNIOR et al., 2016).

The number of days after the application of fungicides had a significant and negative effect, with lower CBS incidence and severity when the inoculation with *Phyllosticta citricarpa* and the treatment was carried out on the same day. The inoculations between 7 and 28 days after the fungicide application resulted in similar protections. This result is related to those reported by Motta (2009), who found incidence of 30% and 80% when the inoculation was at 1 and 28 days after application of copper oxychloride, respectively. Thus, the methodology used is efficient to evaluate and replicate results, and can be used to evaluate new formulations or fungicides.

The interaction between the fungicide rates, fungicide sources, and days after treatment of fruits was not significant, denoting that the protection tends to decrease over time at the same proportion for all the treatments, even when using different fungicide rates and sources. These results showed that the best interval between applications of cupric fungicides depends on the control level desired, in terms of CBS incidence and severity. Thus, it can be weekly for production of fruits with lower incidence, and up to 28 days for production of fruits with incidence and severity within limits that avoid the fall of fruits. Motta (2009) found similar results, with increases in CBS incidence and severity as a function of increases in the intervals between the application of copper oxychloride and artificial inoculation with *P. citricarpa*; they reported satisfactory protection up to 21 days after the application.

Table 2. Incidence and disease index of citrus black spot (*Phyllosticta citricarpa*) in orange fruits of the Pera cultivar as a function of cupric fungicides rates and sources and days after the application, in the 2015/2016 crop season.

Sources of variation		Incidence (%)	Disease index
Treatments	Rate (g of metallic		
Treatments	copper 100 L ⁻¹)		

1. Copper hydroxide (538 g kg ⁻¹)	43.7	16.9	A	0.22	a
2. Copper hydroxide (538 g kg ⁻¹)	35.0	24.5	b	0.31	b
3. Copper hydroxide (538 g kg ⁻¹)	26.2	26.5	b	0.34	b
4. Copper oxychloride (840 g kg ⁻¹)	100.8	14.7	a	0.19	a
5. Copper oxychloride (840 g kg ⁻¹)	90.7	13.0	a	0.17	a
6. Copper oxychloride (840 g kg ⁻¹)	68.0	32.5	c	0.41	c
7. Cuprous oxide (860 g kg ⁻¹)	90.0	17.9	a	0.24	a
8. Cuprous oxide (860 g kg ⁻¹)	56.3	20.8	b	0.27	b
9. Cuprous oxide (860 g kg ⁻¹)	42.2	38.9	c	0.49	c
10. Control		54.0	d	0.68	d
F Test		13.612	**	18.058	**
Days after application					
0		18.7	a	0.25	a
7		25.7	b	0.33	b
14		26.5	b	0.34	b
21		31.2	b	0.40	b
28		27.8	b	0.35	b
F Test		5.047	**	4.996	**
Interaction (Treatment × Days after	application)				
F Test		1.052	ns	1.103	ns
CV (%)		32.88		10.87	

The data of incidence and severity of citrus black spot were transformed according to the equations $x' = arcsen\sqrt{x/100}$, and $x' = \sqrt{x+0.5}$, respectively. Means followed by the same letter in the columns do not differ by the Scott-Knott test at 5% probability of error. ** = significant by the analysis of variance at 1% probability of error; ns = not significant by the analysis of variance at 5% probability of error.

Experiment II

According to the first evaluations, in August, the highest cupric fungicide rates were significantly more efficient to reduce the CBS incidence (Table 3). However, they did not necessarily represent the same metallic copper rate (Table 1), contradicting the

recommendation by equivalence (SILVA JÚNIOR et al., 2016b). These data showed that the rate should be specific for each cupric fungicide source, and cannot be generalized or equalized by the equivalent metallic copper. These differences were less pronounced over the evaluations, although a high effectiveness had been maintained. The CBS incidence in the control treatment varied from 44% to 94% from the first (10/08) to the last evaluation (14/11), while in the most efficient chemical treatment it varied from 28% to 77%. These are similar results to those found by Scalloppi et al. (2012), who found that better responses are dependent on the simultaneous use of different alternatives, including fungicide with different properties from protectors and cultural practices that reduce the inoculum, thus, reducing the CBS incidence and severity.

Table 3. Incidence of citrus black spot (*Phyllosticta citricarpa*) in orange fruits of the Pera cultivar treated with different cupric fungicides rates and sources in the 2015/2016 crop season.

		Incidence			
	Rate	Evaluation	Evaluatio	Evaluation	Evaluation
Treatments		1	n 2	3	4
	g 100 L ⁻¹	08/10/2016	09/08/201	10/06/2016	11/14/2016
Copper hydroxide (538					
$g kg^{-1}$)	125.0	22.0 a	33.1 a	46.0 a	67.3 a
Copper hydroxide (538					
$g kg^{-1}$)	100.0	32.8 b	42.0 a	52.3 a	81.5 b
Copper hydroxide (538					
g kg ⁻¹)	75.0	42.3 b	43.8 a	46.3 a	77.0 a
Copper oxychloride					
(840 g kg ⁻¹)	200.0	23.0 a	36.5 a	51.0 a	73.0 a
Copper oxychloride					
(840 g kg ⁻¹)	180.0	22.0 a	36.7 a	52.8 a	73.0 a
Copper oxychloride					
(840 g kg ⁻¹)	135.0	40.3 b	48.0 b	56.5 a	88.8 b
Cuprous oxide (860 g	120.0	33.3 b	36.5 a	40.8 a	72.5 a

kg ⁻¹)					
Cuprous oxide (860 g					
kg ⁻¹)	75.0	38.8 b	41.3 a	44.5 a	74.5 a
Cuprous oxide (860 g					
kg^{-1})	56.3	46.6 b	49.6 b	53.3 a	87.0 b
Control		44.4 b	58.4 c	72.8 b	94.3 b
F Test		6.563 **	8.11 **	3.964 **	2.92 *
CV (%)		8.40	6.40	12.31	39.10

The data of incidence of citrus black spot were transformed according to the equation $x' = arcsen\sqrt{x/100}$. Means followed by the same letter in the columns do not differ by the Scott-Knott test at 5% probability of error. ** = significant by the analysis of variance at 1% probability of error; * = significant by the analysis of variance at 5% probability of error.

The treatments had no effect on the CBS severity (Table 4); the CBS severity increased even in plots treated with fungicide. No treatment completely controlled the CBS. The fungicides and rates presented no differences for the control of CBS; they were different only from the control treatment.

Table 4. Severity of citrus black spot (*Phyllosticta citricarpa*) in orange fruits of the Pera cultivar treated with different cupric fungicides rates and sources in the 2015/2016 crop season.

			Seve	erity	
	Rate	Evaluation	Evaluation	Evaluation	Evaluation
Treatments		1	2	3	4
	g 100 L ⁻¹	08/10/2016	09/08/2016	10/06/2016	11/14/2016
1. Copper hydroxide (538 g					
kg^{-1})	125.0	0.3 a	0.4 a	0.6 a	0.9 a
2. Copper hydroxide (538 g					
kg^{-1})	100.0	0.4 b	0.6 b	0.8 a	1.1 a
3. Copper hydroxide (538 g					
kg ⁻¹)	75.0	0.6 d	0.6 b	0.7 a	1.2 a

4.	Copper oxychloride (840 g					
	kg^{-1})	200.0	0.2 a	0.4 a	0.6 a	0.9 a
5.	Copper oxychloride (840 g					
	kg^{-1})	180.0	0.3 a	0.5 a	0.7 a	1.0 a
6.	Copper oxychloride (840 g					
	kg^{-1})	135.0	0.4 b	0.6 b	0.8 a	1.1 a
7.	Cuprous oxide (860 g kg ⁻¹)	120.0	0.4 b	0.4 a	0.5 a	0.9 a
8.	Cuprous oxide (860 g kg ⁻¹)	75.0	0.5 c	0.5 b	0.6 a	1.0 a
9.	Cuprous oxide (860 g kg ⁻¹)	56.3	0.6 d	0.6 b	0.7 a	1.1 a
10	Control		0.7 d	0.9 c	1.1 b	1.9 b
			16.2			
F	Test		1 **	11.11 **	4.08 **	8.15 **
CV	7 (%)		4.01	3.98	6.55	6.12

The data of severity of citrus black spot were transformed according to the equation $x' = \sqrt{x/0.5}$. Means followed by the same letter in the columns do not differ by the Scott-Knott test at 5% probability of error. ** = significant by the analysis of variance at 1% probability of error.

The initial cupric fungicide applications by spraying were essential to control CBS, since the control treatment without application of cupric fungicides presented higher CBS incidence and severity (Table 5).

According to the area under the disease progress curve (AUDPC) for CBS incidence, only the lowest rates of copper oxychloride (135 g 100 L^{-1}) and cuprous oxide (75 g 100 L^{-1}) presented significant lower efficiency, increasing the CBS incidence (Table 5). The AUDPC for CBS severity showed that all the treatments were significantly different, and that they were different from the control treatment. Regarding the copper hydroxide, only the highest rate (125 g 100 L^{-1}) was equivalent to the best treatments; the intermediate and highest rates of copper oxychloride and cuprous oxide presented the best results of control.

-				Orange
	Rate	AUI	OPC	yield
_	Kate			
Treatments		Incidence	Disease	Kg plant ⁻¹
		(0/)	index	
	g 100 L ⁻¹	(%)		11/30/2016
Copper hydroxide (538 g kg ⁻¹)	125.0	4114.6 a	52.3 a	70.9 a
Copper hydroxide (538 g kg ⁻¹)	100.0	5011.8 a	68.6 b	68.6 a
Copper hydroxide (538 g kg ⁻¹)	75.0	4911.7 a	74.1 b	49.9 a
Copper oxychloride (840 g kg ⁻¹)	200.0	4504.4 a	53.7 a	75.4 a
Copper oxychloride (840 g kg ⁻¹)	180.0	4555.4 a	60.1 a	77.0 a
Copper oxychloride (840 g kg ⁻¹)	135.0	5574.4 b	71.7 b	62.3 a
Cuprous oxide (860 g kg ⁻¹)	120.0	4301.6 a	51.5 a	68.7 a
Cuprous oxide (860 g kg ⁻¹)	75.0	4682.4 a	60.8 a	61.7 a
Cuprous oxide (860 g kg ⁻¹)	56.3	5571.1 b	69.2 b	69.4 a
Control		6584.1 c	108.8 c	58.2 a
F Test		5.70 **	9.02 **	0.40 ns
CV (%)		6.17	7.88	39.46

The data of incidence and severity of citrus black spot were transformed according to the equations $x' = arcsen\sqrt{x/100}$, and $x' = \sqrt{x+0.5}$, respectively. Means followed by the same letter in the columns do not differ by the Scott-Knott test at 5% probability of error. ** = significant by the analysis of variance at 1% probability of error; ns = not significant by the analysis of variance at 5% probability of error.

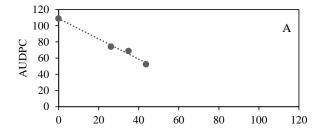
As in Experiment I, the results of Experiment II showed no equivalence in metallic copper rate in the treatments with the best control of CBS. The treatment 1 (copper hydroxide at 125 g 100 L⁻¹) had the lower metallic copper concentration in the solution (43.7 g 100 L⁻¹). When using 42.2 g 100 L⁻¹ with cuprous oxide, the results were significantly lower. These were similar results to those found by Feichtenberger et al. (2001), who found equivalence of control between cupric fungicides using a high rate of metallic copper (90 g of Cu⁺⁺ 100 L⁻¹).

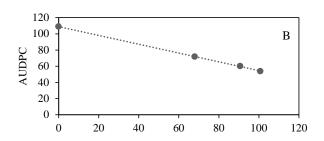
The orange yield presented no significant differences (Table 5). The sequence of the experiment with applications of azoxystrobin maintained the CBS severity at lower levels in the control treatment, presenting no yield losses, but losses in the fruit aesthetical quality, which were not suited for marketing as fresh fruits.

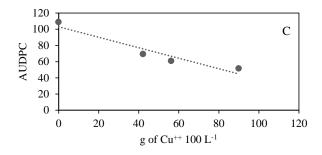
Significant linear responses of the CBS were found for all fungicide treatments, indicating that the better control levels of CBS are achieved with the use of increasing rates of Cu⁺⁺ (Table 6 and Figure 1). However, this result makes unfeasible the determination of the threshold for control of CBS and maximum fungicide rate, within the range of rates established for this experiment.

Table 6. Regression by analysis of variance of the area under the disease progress curve (AUDPC) for citrus black spot (*Phyllosticta citricarpa*) in orange plants of the Pera cultivar, for each cupric fungicide as a function of the rate used, in the 2015/2016 crop season.

Cupric fungicide	Equation model	Equation	CV (%)	F Test	\mathbb{R}^2
Copper hydroxide	Linear	y = -1.2523x + 108.79	20.69	27.178**	98.80%
Copper oxychloride	Linear	y = -0.5431x + 108.82	15.38	56.837**	99.98%
Cuprous oxide	Linear	y = -0.6483x + 103.14	14.84	60.386**	91.85%







A = Copper hydroxide; B = Copper oxychloride; C = cuprous oxide

Figure 1. Graph of the linear regression model for the area under the disease progress curve (AUDPC) for citrus black spot (*Phyllosticta citricarpa*) in orange of the Pera cultivar, for each cupric fungicide as a function of the metal rate copper used, in the 2015/2016 crop season.

CONCLUSION

The fungicides copper hydroxide, copper oxychloride, and cuprous oxide at rates of 43.7, 90.7, and 56.3 g of Cu⁺⁺ 100 L⁻¹, respectively, are efficient and present similar results for the control of citrus black spot when applied with 21-day intervals and before applications of strobilurin fungicides.

The fungicides copper hydroxide, copper oxychloride, and cuprous oxide at rates of 43.7, 90.7 and 90 g of Cu⁺⁺ 100 L⁻¹, respectively, can control protectively citrus fruits from infections with *Phyllosticta citricarpa* up to 28 days.

[RC12] Comentário: As figuras devem apresentar 8,5 cm de largura, não ultrapassando 17 cm.

[RC13] Comentário: Não é aceito tabela e/ou figura com ORIENTAÇÃO na forma "paisagem", ou que apresentem mais de 17 cm de largura.

[RC14] Comentário: A resolução deve ter qualidade máxima com pelo menos 300 dpi. Não serão aceitas imagens desfocadas e com baixa qualidade.

215	ACKNOWLEDGEMENTS
315	ACKNOWLEDGEMENTS
316	
317	
318	REFERENCES
319	
320	AGUIAR, R. L. et al. Período de incubação de Guignardia citricarpa em diferentes estádios
321	fenológicos de frutos de laranjeira 'Valência'. Tropical Plant Pathology , 37: 155-158, 2012.
322	
323	ALMEIDA, T. F.; REIS, R. F.; GOES, A. Method of inoculation of Guignardia citricarpa
324	(Phyllosticta citricarpa) on 'Pêra Rio' sweet orange fruit. In: IX INTERNATIONAL
325	CONGRESS OF PLANT PATHOLOGY, 2008, Torino. Proceedings 2008. International
326	Society for Plant Pathology, 2008. 1: 158-159.
327	
328	BALDASSARI, R. B.; WICKERT, E.; GOES, A. Pathogenicity, colony morphology and
329	diversity of isolates of Guignardia citricarpa and G. mangiferae isolated from Citrus spp.
330	Europe Journal Plant Pathology, 120: 103-110, 2008.
331	
332	BRASIL. Ministério da Agricultura e do Abastecimento. AGROFIT - Sistema de
333	Agrotóxicos Fitossanitários. Disponível em:
334	http://agrofit.agricultura.gov.br/agrofit_cons/principal_agrofit_cons . Acesso em: 24 mai.
335	2017.
336	
337	European and Mediterranean Plant Protection Organization - EPPO. PQR-EPPO data base
338	on quarantine pests . 2017. Disponível em:
339	http://www.eppo.int/DATABASES/pqr/pqr.htm . Acesso em: 30 ago. 2017.
340	
341	FEICHTENBERGER, E.; el al. Competição de fungicidas à base de cobre no controle da
342	mancha preta (Guignardia citricarpa) em laranjeiras 'Folha Murcha'. Fitopatologia
343	Brasileira , 26: 444-449, 2001.
344	
345	HIDALGO G.; PÉREZ V. L. Diferenciación morfológica, cultural y biológica de Guignardia

citricarpa y Guignardia mangiferae en frutos cítricos de Cuba. Fitosanidad, 14: 141-152,

346

347

2010.

[RC16] Comentário: Devem ser digitadas em espaço 1,5 cm e

separadas entre si pelo mesmo espaço

[RC15] Comentário: Opcional.

[RC17] Comentário: O título do periódico não deve ser abreviado e recomenda-se um total de 20 a 30 referências.

(1,5 cm).

[RC18] Comentário: Veja as normas de referências em https://periodicos.ufersa.edu.br/index.p hp/caatinga/preparodosmanuscritos.

- 349 IKEDA, M. Efeito de fungicidas do grupo químico das estrobilurinas no controle da
- 350 mancha preta dos citros, na produção e na qualidade tecnológica dos frutos. 2011. 35 f.
- 351 Dissertação (Mestrado em Agronomia: Área de Concentração em Produção Vegetal) -
- Faculdade de Ciências Agrárias e Veterinárias, Unesp, Jaboticabal, 2011.

353

- 354 KOTZÉ, J. M. Citrus black spot. In: TIMMER, L.W.; GARNSEY, S. M.; GRAHAM, J. H.
- 355 (Eds.). Compendium of Citrus Diseases. St. Paul, MN: The American Phytopathological
- 356 Society, 2000. v 2, cap.6, p.595-634.

357

- 358 MOTTA, R. R. Determinação do período residual de fungicidas protetor e sistêmico para
- o controle de Guignardia citricarpa em frutos cítricos. 2009. 84 f. Dissertação (Mestrado
- 360 em Agronomia: Área de Concentração em Produção Vegetal) Faculdade de Ciências
- 361 Agrárias e Veterinárias, Unesp, Jaboticabal, 2009.

362

- 363 SCALOPPI, E. M. T. et al. Efeito do manejo cultural e químico na incidência e severidade da
- mancha-preta dos citros. **Revista Brasileira de Fruticultura**, 34: 102-108, 2012.

365

- 366 SCHUBERT, T. et al. Citrus Black Spot (Guignardia citricarpa) Discovered in Florida.
- 367 Disponível em: <www.doacs.state.fl.us/pi/pest_alerts/pdf/citrus-black-spotpest-alert.pdf>.
- 368 Acesso em: 22 mai. 2017.

369

- 370 SILVA JUNIOR, G. J. et al. Pinta preta: a doença e seu manejo. Araraquara, SP:
- 371 Fundecitrus, 2016. 208 p.

372

- 373 SPÓSITO, M. B. et al. Elaboração e validação de escala diagramática para avaliação da
- 374 severidade da mancha preta em frutos cítricos. **Fitopatologia Brasileira**, 29: 81-85, 2004.

375

- 376 STOLLER DO BRASIL LTDA. Guia de fases de desenvolvimento: Citros. 1. ed.
- 377 Cosmópolis, SP, 2010. 4 p.

378

- 379 TIMMER, L. W.; GARNSEY, S. M.; GRAHAM, J. H. Compendium of Citrus Diseases. 2.
- 380 ed. Lake Alfred, FL: IFLA, 2000, 92 p.

- VINHAS, T. Controle químico da Guignardia citricarpa, agente causal da mancha preta
- dos citros em frutos de laranja 'Valência'. 2011. 41 f. Dissertação (Mestrado em
- 384 Agronomia: Área de Concentração em Master Citrus) Fundo de Defesa da Citricultura,
- 385 Araraquara, 2011.

- WHEELER, B. E. J. An introduction to plant disease. London: John Wiley & Sons, 1969.
- 388 374 p.