SOURCES AND CONCENTRATIONS OF CUPRIC FUNGICIDES FOR THE

CONTROL OF CITRUS BLACK SPOT1

[RC1] Comentário: Título no máximo 15 palavras.

3 4

1

2

DANILO FRANCO²*, ANTONIO DE GOES², FERNANDA DIAS PEREIRA²

ABSTRACT – Citrus black spot (CBS) is a severe disease for citriculture in the São Paulo

6

5

7 8

9 10

11

12

13

14

15 16

17

18

19 20

21 22 State, Brazil. Part of its management is focused on chemical control using cupric fungicides and strobilurins. The objective of the present work was to evaluate the efficacy of three sources and three concentrations of cupric fungicides (copper hydroxide, copper oxychloride and cuprous oxide). Orange fruits of the Pera cultivar were bagged in the plants and the treatment with cupric fungicide was applied. The fruits were inoculated (by spray) with Phyllosticta citricarpa (1×10⁴ conidia mL⁻¹) after 0, 7, 14, 21, and 28 days, and bagged again. The evaluation of incidence and severity was did at the harvest time of fruits. A second experiment was conducted under natural infection with the same treatments, consisting of application of fungicides at the stages F1 (petal fall) and F2 (fruits with diameter of 1 cm), using mechanized sprayer with mean flow of 7.35 L solution plant⁻¹. Subsequently, all treatments received four applications of azoxystrobin (30 g ha⁻¹), plus mineral oil at 0.25%. Four monthly evaluations were done to determine the CBS incidence and severity. The initial applications with cupric fungicides are essential for the control of CBS; the fungicide copper hydroxide showed the best control of CBS with the lowest rate of metallic copper (43.7 g of

24 25

23

Keywords: Citrus sinensis. Phyllosticta citricarpa. Metallic copper.

Cu⁺⁺ 100 L⁻¹) in both experiments, regardless of the conduction conditions.

26 27 28

FONTES E CONCENTRAÇÕES DE FUNGICIDAS CÚPRICOS NO CONTROLE DA MANCHA PRETA DOS CITROS

30

29

31

33

34

32

RESUMO – A mancha preta dos citros é uma doença severa para a citricultura do Estado de São Paulo. Parte do seu manejo é focado no controle químico usando fungicidas cúpricos e estrobilurinas. Este trabalho teve o objetivo de avaliar a eficácia de três fontes e três

[RC2] Comentário: Os nomes dos autores devem estar completos, sem abreviaturas, separados por vírgulas e identificar com asterisco (*) o autor correspondente.

[RC3] Comentário: Abstract no máximo 250 palavras.

[RC4] Comentário: A primeira letra maiúscula. Devem ter, no mínimo, três e, no máximo, cinco palavras, não constantes no Título/Title e separadas por ponto.

[RC5] Comentário: Título no máximo 15 palavras.

concentrações de fungicidas cúpricos (hidróxido de cobre, oxicloreto de cobre e óxido 35 cuproso). Frutos de laranjeira 'Pera' foram ensacados nas plantas seguido de tratamento com 36 fungicida cúprico. Posteriormente, após zero; sete; 14; 21 e 28 dias tais frutos foram 37 inoculados com Phyllosticta citricarpa (1x104 conídios mL-1), por pulverização, seguido de 38 39 novo ensacamento. A avaliação da incidência e severidade da doença ocorreu na colheita dos 40 frutos. Um segundo experimento, sob infecção natural, foi constituído pelos mesmos tratamentos, sendo os fungicidas aplicados nos estádios F1 (queda de pétalas) e F2 (frutos 41 com 1cm de diâmetro) mediante pulverização tratorizada e vazão média 7,35 L calda planta-1. 42 43 Subsequentemente, e de forma semelhante para todos os tratamentos, foram realizadas quatro 44 aplicações de azoxistrobina (30 g de i.a./ha) acrescida de óleo mineral a 0,25%. Foram 45 realizadas quatro avaliações mensais para determinação da incidência e severidade dos sintomas. Concluiu-se que: as pulverizações iniciais com fungicidas cúpricos são 46 fundamentais para o controle da mancha preta dos citros; independente das condições de 47 condução, para ambos os ensaios o fungicida hidróxido de cobre propiciou a melhor resposta 48 de controle da mancha preta dos citros com a menor dosagem de cobre metálico (43,7 g de 49 50 Cu++100L-1).

51 52

53

Palavras-chave: Citrus sinensis. Phyllosticta citricarpa. Cobre metálico.

*Corresponding author

- ¹Received for publication in 01/09/2018; accepted in 09/23/2019.
- Paper extracted from the doctoral thesis of the first author.
- ²Department of Phytossanity, Universidade Estadual Paulista, Jaboticabal, SP, Brazil;
- franco.danilo@gmail.com ORCID: 0000-0003-3331-974X, adggoes@yahoo.com.br -
- 59 ORCID: 0000-0002-7749-3523, fe.eng.agronomica@gmail.com ORCID: 0000-0002-6280-
- 60 1562.

61

INTRODUCTION

626364

65

66

67

68

Citrus black spot (CBS) is caused by the fungus *Phyllosticta citricarpa* McAlp. (teleomorph: *Guignardia citricarpa* Kiely) (BALDASSARI; WICKERT; GOES, 2008), and is associated with citrus plants in several countries in Africa, Asia, Oceania (KOTZÉ, 2000; EPPO, 2017), South America and North America, and in Caribe (TIMMER et al., 2000; SCHUBERT et al., 2010; HIDALGO and PÉREZ, 2010). All citrus varieties of economic

[RC6] Comentário: Resumo no máximo 250 palavras.

[RC7] Comentário: A primeira letra maiúscula. Devem ter, no mínimo, três e, no máximo, cinco palavras, não constantes no Título/Title e separadas por ponto.

[RC8] Comentário: As datas são de responsabilidade da Revista Caatinga.

[RC9] Comentário: No rodapé devem constar informações sobre a natureza do trabalho (se extraído de tese/dissertação).

[RC10] Comentário: O NOME DA INSTITUIÇÃO TEM QUE FICAR EM PORTUGUÊS. As demais informações devem estar no idioma inglês.

Para cada autor, afiliação completa seguindo essa ordem: Unidade/Setor, Instituição (não utilizar siglas, apenas o nome por extenso), Cidade, Estado (Somente a sigla do Estado), país, email e ORCID (SOMENTE OS NÚMEROS).

** Se os autores tiverem a mesma afiliação acrescentar apenas o e-mail e ORCID.

[RC11] Comentário: Parágrafos: primeira linha 1 cm.

Espe <u>c</u> ial:	Por:
Primeira linha	▼ 1 cm 💠

[RC12] Comentário: Veja as normas de citações em:

https://periodicos.ufersa.edu.br/index.p hp/caatinga/preparodosmanuscritos.

Com 1(um) autor, usar Torres (2008) ou (TORRES, 2008); com 2 (dois) autores, usar Torres e Marcos Filho (2002) ou (TORRES; MARCOS FILHO, 2002); com 3 (três) autores, usar França, Del Grossi e Marques (2009) ou (FRANÇA; DEL GROSSI; MARQUES, 2009); com mais de três autores, usar Torres et al. (2002) ou (TORRES et al., 2002).

importance are susceptible to this fungus, with losses that can reach 40% of the production (SILVA JÚNIOR et al., 2016).

The control of CBS is done usually by using fungicides; in Brazil, it is controlled mainly with use of cupric and strobilurin fungicides (MOTTA, 2009; VINHAS, 2011; SILVA JÚNIOR et al., 2016). Cupric fungicides are commonly applied after petal fall, corresponding to the stages F1 and F2, until the fruits reach diameter of 1 cm (STOLLER, 2010;), followed by two to five applications of strobilurin fungicides (SCALLOPPI et al., 2012), covering the more susceptible period for fruits (AGUIAR et al., 2012), from petal fall until the end of the summer, when rainfall periods of more than 8 hours still occur. Ikeda (2011) reported satisfactory responses of control of CBS to the use of five or six applications of cupric fungicides combined or alternated with strobilurins.

Cupric fungicides are approved, for citrus plants, only for the control of citrus scab and melanosis, except copper hydroxide (Kocide WDG Bioactive, Mitsui & Co. Brasil, S.A.) (MAPA, 2017); however, they are used isolate or in combination with strobilurins for the control of *P. citricarpa* (VINHAS, 2011). These fungicides are applied with four-week intervals, beginning after ³/₄ of petals felled, and subsequently with 28-day intervals, combined with application of strobilurins at 35-day to 42-day intervals (MOTTA, 2009). The recommended rates of cupric fungicides are 0.75 to 1.25 g L⁻¹ for copper hydroxide, 2.5 g L⁻¹ for copper oxychloride, and 1.0 g L⁻¹ for cuprous oxide (MAPA, 2017). However, the rates used at the stages F1 and F2, and in subsequent applications in combination with strobilurins for the control of CBS under field conditions vary, and are usually based on the fungicide metallic copper contents. These recommendations are from studies with copper oxychloride; no studies comparing sources and concentrations of cupric fungicides are found.

In this context, the objective of the present work was to evaluate the efficacy of three sources and three concentrations of cupric fungicides under artificial conditions of inoculation with *P. citricarpa*, and under natural conditions, to determine the equivalence between the different compounds in relation to metallic copper concentration in the solution.

MATERIAL AND METHODS

Experiment I – Protector effect for different sources and rates of cupric fungicides against *Phyllosticta citricapa* infection in orange fruits of the Pera cultivar

105

106 107

> 109 110 111

108

112 113

118 119

120 121

122

123 124

The experiment was conducted in 2012 in an orchard with orange plants of the Pera cultivar (plant spacing of 5.5×2 m), at a private property in Olímpia, state of São Paulo (SP), Brazil (20°41'57.23"S and 48°59'35.33"W).

The isolated pathogen was from Conchal, SP, Brazil. It was multiplied in Petri dishes containing BDA medium and maintained in BOD at temperature of 25°C.

The fungicides evaluated were copper hydroxide (Kocide WDG Bioactive® 462 g of copper hydroxide, Mitsui & Co. Brasil, S.A.), copper oxychloride (Recop® 840 g of copper oxychloride, Atanor do Brasil), and cuprous oxide (Redshield 750[®] 750 g of cuprous oxide, Agrovant Comércio de Produtos Agrícolas Ltda). The treatments and rates used are shown in

Approximately 5,000 fruits at stage F2 (STOLLER, 2010) of 100 plants were bagged on 02/23/2015 to avoid infections by P. citricarpa naturally presents in the area. When the plants were at stage F4, they were treated with cupric fungicide on 05/13/2016. Subsequently, the fruits were inoculated with P. citricarpa (1x10⁴ conidia mL⁻¹) in intervals of 0, 7, 14, 21, and 28 days. The inoculum was prepared and the inoculation was done according to the methodology described by Almeida et al. (2008). After inoculation, the fruits were bagged again, using double layer bags (crystal paper), according to the methodology adopted by Motta (2009). The fruits were kept in the bag until the harvest (10/31/2016).

 Table 1. Description of the cupric fungicide treatments for the control of citrus black spot in
 orange plants of the Pera cultivar, and their active ingredient concentrations, formulated product rates, and metallic copper equivalent rates.

Concentration _	Rate per 100 liters of solution		
	Formulated	Metallic	
g kg ⁻¹	Product	Copper	
538	125.0	43.7	
538	100.0	35.0	
538	75.0	26.2	
840	200.0	100.8	
840	180.0	90.7	
840	135.0	68.0	
860	120.0	90.0	
	538 538 538 538 840 840	Concentration g kg-1 Product 538 125.0 538 100.0 538 75.0 840 200.0 840 180.0 840 135.0	

[RC13] Comentário: Não é aceito tabela e/ou figura com ORIENTAÇÃO na forma "paisagem", ou que apresentem mais de 17 cm de

Cuprous oxide (860 g kg ⁻¹)	860	75.0	56.3
Cuprous oxide (860 g kg ⁻¹)	860	56.3	42.2
Control			

Copper hydroxide = Kocide WDG Bioactive[®], Mitsui & Co. Brasil, S.A.; Copper oxychloride = Recop[®], Atanor do Brasil; and Cuprous oxide = Redshield 750[®], Agrovant Comércio de Produtos Agrícolas Ltda.

 The fungicides were applied according to an adaption of the method of Motta (2009); fruits with diameter of 40 to 50 mm were individually sprayed with fungicide, plus mineral oil at 0.20% (v v⁻¹).

A completely randomized experimental design was used, with a $3\times3\times5$ factorial arrangement consisted of three fungicides, three rates, and 5 inoculation times, with four replications. The plots consisted of 20 fruits. The control treatment consisted of fruits without application of cupric fungicide and with artificial inoculation with *P. citricarpa*.

The evaluations consisted of determination of the incidence (%) of symptomatic fruits for citrus black spot (CBS), and the disease severity. The CBS severity was estimated using a scale of grades, according to visual symptoms in percentage of lesion area—0 = fruits without visual symptoms, 1 = up to 0.8%, 2 = 0.8% to 1.6%, 3 = 1.6% to 3.1%, 4 = 3.1% to 6.2%, 5 = 6.2% to 12.5%, 6 = more than 6.2% (SPÓSITO et al., 2004).

The grades attributed to fruits were used to determine the disease index (DI), according to Wheeler (1969):

$$DI = \frac{1}{N} \sum_{i=0}^{m} i. n_i$$

were N is the number of total fruits evaluated, i is the grade of the fruit, ni is the number of fruits with grade I, and m is the maximum grade.

The grades attributed, disease index, and the other parameters were subjected to analysis of variance, and the means were compared by the Scott-Knott test at 5% probability of error.

Experiment II - Evaluation of rates of cupric fungicides for the control of citrus black spot

The experiment was conducted in 2007, under natural conditions of infection by P. citricarpa, in an orchard with orange plants of the Pera cultivar (]plant spacing of 7×3.5 m), at a private property of commercial production in Olímpia, SP, Brazil ($20^{\circ}47'59.17"S$, $49^{\circ}2'34.94"W$).

The treatments evaluated in this experiment, representing the cupric fungicide variations, were the same used in Experiment I (Table 1).

The fungicides were applied using a mechanized sprayer (FM Copling) with 54 nozzles MagnoJet-DDC4, diffusers 25 with 758.42 kPa at 540 RPM, power takeoff with 1900 RPM, and tractor speed of 3.4 km h⁻¹. The mean flowrate was 7.35 L plant⁻¹, equivalent to 134 mL m⁻³ on the plants' canopies. The cupric fungicides were sprayed when the plants were at the stages F1 and F2 (STOLLER, 2010), on 12/02/2015 and 12/23/2015. The spraying of fungicides were resumed on 01/13/2016 with foliar applications of 500 g of azoxystrobin (Vantigo[®], Syngenta Proteção de Cultivos Ltda, São Paulo) at concentration of 16 g per 100 L of water plus mineral oil (Agefix[®], Packblend Indústria e Comércio de Lubrificantes Ltda) at 0.25% (v v⁻¹) until 05/19/2016, totaling four applications with 42-day intervals.

A randomized block experimental design was used, consisting of 10 treatments and four replications. The plots consisted of three rows of 11 plants, totaling 33 plants or 808.5 m².

The evaluations were carried out on 08/10/2016, 09/08/2016, 10/06/2016, and 11/14/2016 to determine the CBS incidence and severity in 100 random fruits collected from the five central plants of each plot. The CBS severity was estimated using a scale of grades (SPÓSITO et al., 2004), and the data were used to determine the disease index (DI), according to the same equation used in Experiment I.

The DI data were used to determine the area under the disease progress curve (AUDPC) by the trapezoidal method (DI1 + DI2)/2*(Day2 - Day1). The fruits were harvested on 11/30/2016, when the fruit yield per plant (kg) was determined. The data were subjected to analysis of variance and the means were compared by the Scott-Knott test at 5% probability of error. The data were also subjected to regression analysis to determine the rates of each fungicide based on linear and quadratic responses of the AUDPC.

RESULTS AND DISCUSSION

184 Experiment I

All treatments with the highest rates of cupric fungicides presented on average lower incidence and severity of citrus black spot (CBS) (Table 2). The results showed direct and significant responses between fungicide rates and CBS incidence and severity, except for the treatment with copper oxychloride at 90.7 g 100 L⁻¹. However, high rates on equivalent metallic copper do not necessarily mean high concentrations of fungicide (SILVA JÚNIOR et al., 2016).

The number of days after the application of fungicides had a significant and negative effect, with lower CBS incidence and severity when the inoculation with *Phyllosticta citricarpa* and the treatment was carried out on the same day. The inoculations between 7 and 28 days after the fungicide application resulted in similar protections. This result is related to those reported by Motta (2009), who found incidence of 30% and 80% when the inoculation was at 1 and 28 days after application of copper oxychloride, respectively. Thus, the methodology used is efficient to evaluate and replicate results, and can be used to evaluate new formulations or fungicides.

The interaction between the fungicide rates, fungicide sources, and days after treatment of fruits was not significant, denoting that the protection tends to decrease over time at the same proportion for all the treatments, even when using different fungicide rates and sources. These results showed that the best interval between applications of cupric fungicides depends on the control level desired, in terms of CBS incidence and severity. Thus, it can be weekly for production of fruits with lower incidence, and up to 28 days for production of fruits with incidence and severity within limits that avoid the fall of fruits. Motta (2009) found similar results, with increases in CBS incidence and severity as a function of increases in the intervals between the application of copper oxychloride and artificial inoculation with *P. citricarpa*; they reported satisfactory protection up to 21 days after the application.

Table 2. Incidence and disease index of citrus black spot (*Phyllosticta citricarpa*) in orange fruits of the Pera cultivar as a function of cupric fungicides rates and sources and days after the application, in the 2015/2016 crop season.

Sources of variation		Incidence (%)	Disease index
Treatments	Rate (g of metallic		
Treatments	copper 100 L ⁻¹)		

43.7	16.9	A	0.22	a
35.0	24.5	b	0.31	b
26.2	26.5	b	0.34	b
100.8	14.7	a	0.19	a
90.7	13.0	a	0.17	a
68.0	32.5	c	0.41	c
90.0	17.9	a	0.24	a
56.3	20.8	b	0.27	b
42.2	38.9	c	0.49	c
	54.0	d	0.68	d
	13.612	**	18.058	**
	18.7	a	0.25	a
	25.7	b	0.33	b
	26.5	b	0.34	b
	31.2	b	0.40	b
	27.8	b	0.35	b
	5.047	**	4.996	**
application)				
	1.052	ns	1.103	ns
	32.88		10.87	
	35.0 26.2 100.8 90.7 68.0 90.0 56.3	35.0 24.5 26.2 26.5 100.8 14.7 90.7 13.0 68.0 32.5 90.0 17.9 56.3 20.8 42.2 38.9 54.0 13.612 18.7 25.7 26.5 31.2 27.8 5.047 application)	35.0 24.5 b 26.2 26.5 b 100.8 14.7 a 90.7 13.0 a 68.0 32.5 c 90.0 17.9 a 56.3 20.8 b 42.2 38.9 c 54.0 d 13.612 ** 18.7 a 25.7 b 26.5 b 31.2 b 27.8 b 5.047 ** application)	35.0 24.5 b 0.31 26.2 26.5 b 0.34 100.8 14.7 a 0.19 90.7 13.0 a 0.17 68.0 32.5 c 0.41 90.0 17.9 a 0.24 56.3 20.8 b 0.27 42.2 38.9 c 0.49 54.0 d 0.68 13.612 ** 18.058 18.7 a 0.25 25.7 b 0.33 26.5 b 0.34 31.2 b 0.40 27.8 b 0.35 5.047 ** 4.996 application)

The data of incidence and severity of citrus black spot were transformed according to the equations $x' = arcsen\sqrt{x/100}$, and $x' = \sqrt{x+0.5}$, respectively. Means followed by the same letter in the columns do not differ by the Scott-Knott test at 5% probability of error. ** = significant by the analysis of variance at 1% probability of error; ns = not significant by the analysis of variance at 5% probability of error.

Experiment II

According to the first evaluations, in August, the highest cupric fungicide rates were significantly more efficient to reduce the CBS incidence (Table 3). However, they did not necessarily represent the same metallic copper rate (Table 1), contradicting the

recommendation by equivalence (SILVA JÚNIOR et al., 2016b). These data showed that the rate should be specific for each cupric fungicide source, and cannot be generalized or equalized by the equivalent metallic copper. These differences were less pronounced over the evaluations, although a high effectiveness had been maintained. The CBS incidence in the control treatment varied from 44% to 94% from the first (10/08) to the last evaluation (14/11), while in the most efficient chemical treatment it varied from 28% to 77%. These are similar results to those found by Scalloppi et al. (2012), who found that better responses are dependent on the simultaneous use of different alternatives, including fungicide with different properties from protectors and cultural practices that reduce the inoculum, thus, reducing the CBS incidence and severity.

Table 3. Incidence of citrus black spot (*Phyllosticta citricarpa*) in orange fruits of the Pera cultivar treated with different cupric fungicides rates and sources in the 2015/2016 crop season.

			Inci	dence	
	Rate	Evaluation	Evaluatio	Evaluation	Evaluation
Treatments		1	n 2	3	4
	g 100 L ⁻¹	08/10/2016	09/08/201	10/06/2016	11/14/2016
Copper hydroxide (538					
$g kg^{-1}$)	125.0	22.0 a	33.1 a	46.0 a	67.3 a
Copper hydroxide (538					
$g kg^{-1}$)	100.0	32.8 b	42.0 a	52.3 a	81.5 b
Copper hydroxide (538					
g kg ⁻¹)	75.0	42.3 b	43.8 a	46.3 a	77.0 a
Copper oxychloride					
(840 g kg^{-1})	200.0	23.0 a	36.5 a	51.0 a	73.0 a
Copper oxychloride					
(840 g kg ⁻¹)	180.0	22.0 a	36.7 a	52.8 a	73.0 a
Copper oxychloride					
(840 g kg ⁻¹)	135.0	40.3 b	48.0 b	56.5 a	88.8 b
Cuprous oxide (860 g	120.0	33.3 b	36.5 a	40.8 a	72.5 a

kg^{-1})					
Cuprous oxide (860 g					
kg ⁻¹)	75.0	38.8 b	41.3 a	44.5 a	74.5 a
Cuprous oxide (860 g					
kg^{-1})	56.3	46.6 b	49.6 b	53.3 a	87.0 b
Control		44.4 b	58.4 c	72.8 b	94.3 b
F Test		6.563 **	8.11 **	3.964 **	2.92 *
CV (%)		8.40	6.40	12.31	39.10

The data of incidence of citrus black spot were transformed according to the equation $x' = arcsen\sqrt{x/100}$. Means followed by the same letter in the columns do not differ by the Scott-Knott test at 5% probability of error. ** = significant by the analysis of variance at 1% probability of error; * = significant by the analysis of variance at 5% probability of error.

The treatments had no effect on the CBS severity (Table 4); the CBS severity increased even in plots treated with fungicide. No treatment completely controlled the CBS. The fungicides and rates presented no differences for the control of CBS; they were different only from the control treatment.

Table 4. Severity of citrus black spot (*Phyllosticta citricarpa*) in orange fruits of the Pera cultivar treated with different cupric fungicides rates and sources in the 2015/2016 crop season.

				Seve	erity	
		Rate	Evaluation	Evaluation	Evaluation	Evaluation
	Treatments		1	2	3	4
		g 100 L ⁻¹	08/10/2016	09/08/2016	10/06/2016	11/14/2016
1.	Copper hydroxide (538 g					
	kg ⁻¹)	125.0	0.3 a	0.4 a	0.6 a	0.9 a
2.	Copper hydroxide (538 g kg ⁻¹)	100.0	0.4 b	0.6 b	0.8 a	1.1 a
3.						
	kg ⁻¹)	75.0	0.6 d	0.6 b	0.7 a	1.2 a

4.	Copper oxychloride (840 g					
	kg^{-1})	200.0	0.2 a	0.4 a	0.6 a	0.9 a
5.	Copper oxychloride (840 g					
	kg^{-1})	180.0	0.3 a	0.5 a	0.7 a	1.0 a
6.	Copper oxychloride (840 g					
	kg ⁻¹)	135.0	0.4 b	0.6 b	0.8 a	1.1 a
7.	Cuprous oxide (860 g kg ⁻¹)	120.0	0.4 b	0.4 a	0.5 a	0.9 a
8.	Cuprous oxide (860 g kg ⁻¹)	75.0	0.5 c	0.5 b	0.6 a	1.0 a
9.	Cuprous oxide (860 g kg ⁻¹)	56.3	0.6 d	0.6 b	0.7 a	1.1 a
10	. Control		0.7 d	0.9 c	1.1 b	1.9 b
			16.2			
F	Γest		1 **	11.11 **	4.08 **	8.15 **
CV	/ (%)		4.01	3.98	6.55	6.12

The data of severity of citrus black spot were transformed according to the equation $x' = \sqrt{x/0.5}$. Means followed by the same letter in the columns do not differ by the Scott-Knott test at 5% probability of error. ** = significant by the analysis of variance at 1% probability of error.

The initial cupric fungicide applications by spraying were essential to control CBS, since the control treatment without application of cupric fungicides presented higher CBS incidence and severity (Table 5).

According to the area under the disease progress curve (AUDPC) for CBS incidence, only the lowest rates of copper oxychloride (135 g 100 L⁻¹) and cuprous oxide (75 g 100 L⁻¹) presented significant lower efficiency, increasing the CBS incidence (Table 5). The AUDPC for CBS severity showed that all the treatments were significantly different, and that they were different from the control treatment. Regarding the copper hydroxide, only the highest rate (125 g 100 L⁻¹) was equivalent to the best treatments; the intermediate and highest rates of copper oxychloride and cuprous oxide presented the best results of control.

	Rate	AUI	DPC	Orange yield
Treatments		Incidence	Disease	Kg plant ⁻¹
		(0/)	index	
	g 100 L ⁻¹	(%)		11/30/2016
Copper hydroxide (538 g kg ⁻¹)	125.0	4114.6 a	52.3 a	70.9 a
Copper hydroxide (538 g kg ⁻¹)	100.0	5011.8 a	68.6 b	68.6 a
Copper hydroxide (538 g kg ⁻¹)	75.0	4911.7 a	74.1 b	49.9 a
Copper oxychloride (840 g kg ⁻¹)	200.0	4504.4 a	53.7 a	75.4 a
Copper oxychloride (840 g kg ⁻¹)	180.0	4555.4 a	60.1 a	77.0 a
Copper oxychloride (840 g kg ⁻¹)	135.0	5574.4 b	71.7 b	62.3 a
Cuprous oxide (860 g kg ⁻¹)	120.0	4301.6 a	51.5 a	68.7 a
Cuprous oxide (860 g kg ⁻¹)	75.0	4682.4 a	60.8 a	61.7 a
Cuprous oxide (860 g kg ⁻¹)	56.3	5571.1 b	69.2 b	69.4 a
Control		6584.1 c	108.8 c	58.2 a
F Test		5.70 **	9.02 **	0.40 ns
CV (%)		6.17	7.88	39.46

The data of incidence and severity of citrus black spot were transformed according to the equations $x' = arcsen\sqrt{x/100}$, and $x' = \sqrt{x+0.5}$, respectively. Means followed by the same letter in the columns do not differ by the Scott-Knott test at 5% probability of error. ** = significant by the analysis of variance at 1% probability of error; ns = not significant by the analysis of variance at 5% probability of error.

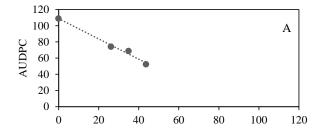
As in Experiment I, the results of Experiment II showed no equivalence in metallic copper rate in the treatments with the best control of CBS. The treatment 1 (copper hydroxide at 125 g 100 L⁻¹) had the lower metallic copper concentration in the solution (43.7 g 100 L⁻¹). When using 42.2 g 100 L⁻¹ with cuprous oxide, the results were significantly lower. These were similar results to those found by Feichtenberger et al. (2001), who found equivalence of control between cupric fungicides using a high rate of metallic copper (90 g of Cu⁺⁺ 100 L⁻¹).

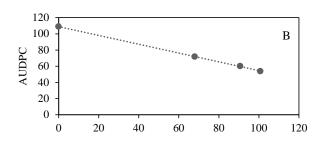
The orange yield presented no significant differences (Table 5). The sequence of the experiment with applications of azoxystrobin maintained the CBS severity at lower levels in the control treatment, presenting no yield losses, but losses in the fruit aesthetical quality, which were not suited for marketing as fresh fruits.

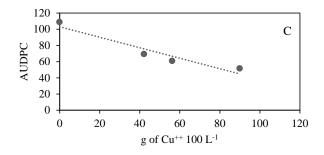
Significant linear responses of the CBS were found for all fungicide treatments, indicating that the better control levels of CBS are achieved with the use of increasing rates of Cu⁺⁺ (Table 6 and Figure 1). However, this result makes unfeasible the determination of the threshold for control of CBS and maximum fungicide rate, within the range of rates established for this experiment.

Table 6. Regression by analysis of variance of the area under the disease progress curve (AUDPC) for citrus black spot (*Phyllosticta citricarpa*) in orange plants of the Pera cultivar, for each cupric fungicide as a function of the rate used, in the 2015/2016 crop season.

Cupric fungicide	Equation model	Equation	CV (%)	F Test	\mathbb{R}^2
Copper hydroxide	Linear	y = -1.2523x + 108.79	20.69	27.178**	98.80%
Copper oxychloride	Linear	y = -0.5431x + 108.82	15.38	56.837**	99.98%
Cuprous oxide	Linear	y = -0.6483x + 103.14	14.84	60.386**	91.85%







A = Copper hydroxide; B = Copper oxychloride; C = cuprous oxide

Figure 1. Graph of the linear regression model for the area under the disease progress curve (AUDPC) for citrus black spot (*Phyllosticta citricarpa*) in orange of the Pera cultivar, for each cupric fungicide as a function of the metal rate copper used, in the 2015/2016 crop season.

[RC14] Comentário: As figuras devem apresentar 8,5 cm de largura, não ultrapassando 17 cm.

[RC15] Comentário: Não é aceito tabela e/ou figura com ORIENTAÇÃO na forma "paisagem", ou que apresentem mais de 17 cm de largura.

[RC16] Comentário: A resolução deve ter qualidade máxima com pelo menos 300 dpi. Não serão aceitas imagens desfocadas e com baixa qualidade.

[RC17] Comentário: Opcional.

ACKNOWLEDGEMENTS

308

309310

299

300

301

302

303

304

305

306

307

CONCLUSION

311 312

313314

The fungicides copper hydroxide, copper oxychloride, and cuprous oxide at rates of 43.7, 90.7, and 56.3 g of Cu⁺⁺ 100 L⁻¹, respectively, are efficient and present similar results for the control of citrus black spot when applied with 21-day intervals and before applications of strobilurin fungicides.

315	The fungicides copper hydroxide, copper oxychloride, and cuprous oxide at rates of
316	43.7, 90.7 and 90 g of Cu^{++} 100 L^{-1} , respectively, can control protectively citrus fruits from
317	infections with Phyllosticta citricarpa up to 28 days.
318	
319	
320	REFERENCES
321	
322	AGUIAR, R. L. et al. Período de incubação de Guignardia citricarpa em diferentes estádios
323	fenológicos de frutos de laranjeira 'Valência'. Tropical Plant Pathology , 37: 155-158, 2012.
324	
325	ALMEIDA, T. F.; REIS, R. F.; GOES, A. Method of inoculation of Guignardia citricarpa
326	(Phyllosticta citricarpa) on 'Pêra Rio' sweet orange fruit. In: IX INTERNATIONAL
327	CONGRESS OF PLANT PATHOLOGY, 2008, Torino. Proceedings 2008. International
328	Society for Plant Pathology, 2008. 1: 158-159.
329	
330	BALDASSARI, R. B.; WICKERT, E.; GOES, A. Pathogenicity, colony morphology and
331	diversity of isolates of Guignardia citricarpa and G. mangiferae isolated from Citrus spp.
332	Europe Journal Plant Pathology, 120: 103-110, 2008.
333	
334	BRASIL. Ministério da Agricultura e do Abastecimento. AGROFIT - Sistema de
335	AgrotóxicosFitossanitários.Disponívelem:
336	http://agrofit.agricultura.gov.br/agrofit_cons/principal_agrofit_cons>. Acesso em: 24 mai.
337	2017.
338	
339	European and Mediterranean Plant Protection Organization - EPPO. PQR-EPPO data base
340	on quarantine pests. 2017. Disponível em:
341	http://www.eppo.int/DATABASES/pqr/pqr.htm . Acesso em: 30 ago. 2017.
342	
343	FEICHTENBERGER, E.; el al. Competição de fungicidas à base de cobre no controle da
344	mancha preta (Guignardia citricarpa) em laranjeiras 'Folha Murcha'. Fitopatologia
345	Brasileira , 26: 444-449, 2001.
346	
347	HIDALGO G.; PÉREZ V. L. Diferenciación morfológica, cultural y biológica de Guignardia
348	citricarpa y Guignardia mangiferae en frutos cítricos de Cuba. Fitosanidad, 14: 141-152,

[RC18] Comentário: Devem ser digitadas em espaço 1,5 cm e separadas entre si pelo mesmo espaço (1,5 cm).

[RC19] Comentário: O título do periódico não deve ser abreviado e recomenda-se um total de 20 a 30 referências.

[RC20] Comentário: Veja as normas de referências em https://periodicos.ufersa.edu.br/index.php/caatinga/preparodosmanuscritos.

- 349 2010.
- 350
- 351 IKEDA, M. Efeito de fungicidas do grupo químico das estrobilurinas no controle da
- 352 mancha preta dos citros, na produção e na qualidade tecnológica dos frutos. 2011. 35 f.
- 353 Dissertação (Mestrado em Agronomia: Área de Concentração em Produção Vegetal) -
- Faculdade de Ciências Agrárias e Veterinárias, Unesp, Jaboticabal, 2011.

- KOTZÉ, J. M. Citrus black spot. In: TIMMER, L.W.; GARNSEY, S. M.; GRAHAM, J. H.
- 357 (Eds.). Compendium of Citrus Diseases. St. Paul, MN: The American Phytopathological
- 358 Society, 2000. v 2, cap.6, p.595-634.

359

- 360 MOTTA, R. R. Determinação do período residual de fungicidas protetor e sistêmico para
- o controle de Guignardia citricarpa em frutos cítricos. 2009. 84 f. Dissertação (Mestrado
- 362 em Agronomia: Área de Concentração em Produção Vegetal) Faculdade de Ciências
- 363 Agrárias e Veterinárias, Unesp, Jaboticabal, 2009.

364

- 365 SCALOPPI, E. M. T. et al. Efeito do manejo cultural e químico na incidência e severidade da
- mancha-preta dos citros. **Revista Brasileira de Fruticultura**, 34: 102-108, 2012.

367

- 368 SCHUBERT, T. et al. Citrus Black Spot (Guignardia citricarpa) Discovered in Florida.
- 369 Disponível em: <www.doacs.state.fl.us/pi/pest_alerts/pdf/citrus-black-spotpest-alert.pdf>.
- 370 Acesso em: 22 mai. 2017.

371

- 372 SILVA JUNIOR, G. J. et al. Pinta preta: a doença e seu manejo. Araraquara, SP:
- 373 Fundecitrus, 2016. 208 p.

374

- 375 SPÓSITO, M. B. et al. Elaboração e validação de escala diagramática para avaliação da
- severidade da mancha preta em frutos cítricos. **Fitopatologia Brasileira**, 29: 81-85, 2004.

377

- 378 STOLLER DO BRASIL LTDA. Guia de fases de desenvolvimento: Citros. 1. ed.
- 379 Cosmópolis, SP, 2010. 4 p.

- TIMMER, L. W.; GARNSEY, S. M.; GRAHAM, J. H. Compendium of Citrus Diseases. 2.
- 382 ed. Lake Alfred, FL: IFLA, 2000, 92 p.

384	VINHAS, T. Controle químico da Guignardia citricarpa, agente causal da mancha preta
385	dos citros em frutos de laranja 'Valência'. 2011. 41 f. Dissertação (Mestrado em
386	Agronomia: Área de Concentração em Master Citrus) - Fundo de Defesa da Citricultura
387	Araraquara, 2011.
388	
389	WHEELER, B. E. J. An introduction to plant disease. London: John Wiley & Sons, 1969
390	374 p.